
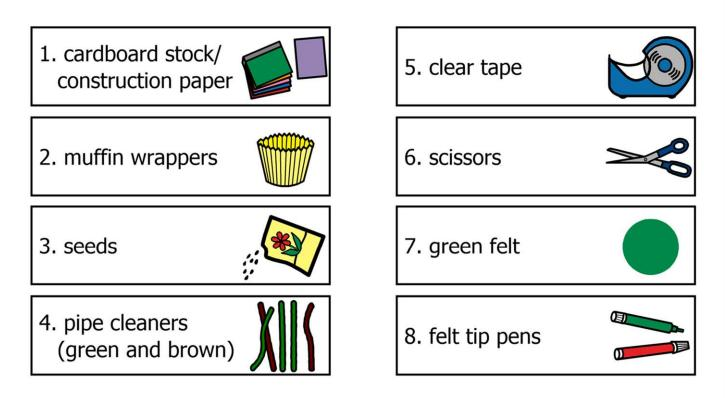
Make Each Part of a Plant

Use this activity to make each part of a plant. Then label the parts.



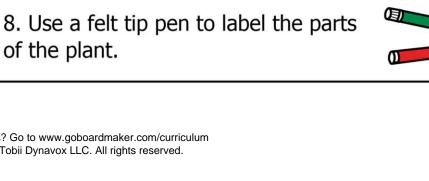
Materials



Like this? Go to www.goboardmaker.com/curriculum © 2018 Tobii Dynavox LLC. All rights reserved.

Boardmaker

Directions



1. Tape construction paper to the bottom third of the cardboard stock.

2. Tape a green pipe cleaner just above the construction paper.

3. Tape a muffin wrapper above the green pipe cleaner.

4. Tape brown pipe cleaners to the brown construction paper to look like roots.

5. Tape seeds to the centre of muffin wrapper.

6. Cut leaf shapes from felt.

7. Tape leaves to the green pipe cleaner.






















Boardmaker